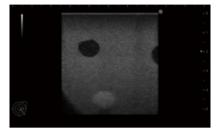
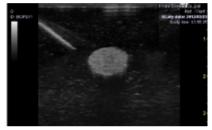
Ultrasound-Guided Breast Biopsy Phantom

Enhance confidence in performing safe and accurate breast biopsies

Combine two types of breast phantoms for step-by-step development of skills in needle biopsy





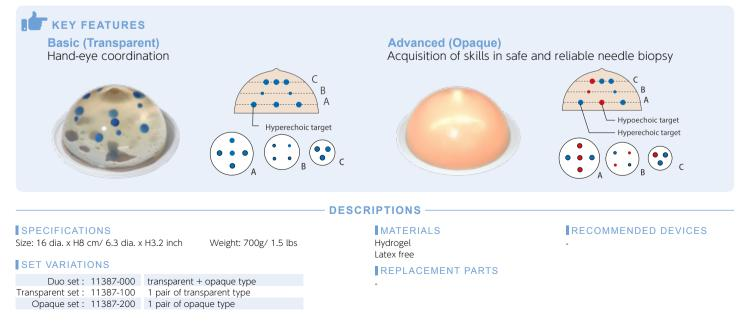


FEATURES

- 1 | Fine Needle Aspiration Biopsy (FNAB), Core Needle Biopsy (CNB) and Mammotome biopsy can be performed under ultrasound guidance.
- 2 | Realistic breast tissues that simulate the softness and resistance of the mammary gland.
- 3 | Targets are colored to confirm successful sampling.
- 4 | Targets are embedded in three levels for training in needle access in different angles and depth.
- 5 | Transparent and opaque phantoms provide level variations.
- 6 | Inexpensive and disposable for multiple attempts.

SKILLS

Hand-eye coordination in ultrasound biopsy
Localization of targets under ultrasound guidance
Sampling of target



* Ultrasound scanner is not included.

